

Multi-application - LiFePO4 Power

Issued Date 2017-12-01

Issued Version V00







1. General Information

This specification defines the performance of rechargeable LiFePO4 battery pack UE-48Li80BL manufactured by MASTER BATTERY, S.L., describes the type, performance, technical characteristics, warning and caution of the battery pack. The battery pack support Bluetooth communication function. Through Android and IOS APP, can read the battery status and information. Especially due to the Android system's openness, different smart phone manufacturer will have their own different Bluetooth hardware version and customized feature Android systems. So the APP may not work well on some smart phones (with Android system) due to compatible issue. It is necessary for the customer to confirm whether the phone is compatible for the APP.

2. Specification (@Battery initial Temp25±5°C)

NO.	Items	Criteria
1	Rated Capacity	80Ah
	Minimum Capacity	76.8Ah
2	Energy	3.84KWh
3	Nominal Voltage	48~51V
4	Internal resistance	≤20mΩ
5	Limited charge voltage	54.7±0.2V
6	Floating charge voltage	51.7±0.2V
7	Standard charge current	50A
8	Maximum charge current	50A
9	Maximum discharge current	50A
10	Pulse discharge current	100A/Continuous for 8s
11	Discharge cut-off voltage	30.0~37.5V













www.masterbattery.es

NO.	Items	Criteria
12	Dimension	Length: 570±2mm
		Width: 329±2mm
		Height: 215±2mm
13	Weight	Approx: 43.5±1kg
14	Operating Temperature	Charging: 0~45°C
		Discharging: -20~60°C
		Recommended operating temperature: 15°C~35°C
15	Self-discharge rate	Residual capacity: ≤3%/month; ≤15%/years
		Reversible capacity: ≤1.5%/month; ≤8%/years
16	Storage Temperature & Humidity Range	Less than 1 month: -20°C~45°C, 45% RH~75% RH
		Less than 3 months: -10°C \sim 35°C, 45% RH \sim 75% RH
		Recommended storage environment: 15°C~35°C, 45% RH~75% RH

Long time storage:

If the battery need be stored for a long time, the voltage should be 49.5V (50% SOC), and stored in the condition as storage proposal. It need at least one charge & discharge cycle every six months

3. Test Condition

3.1 Standard Test Conditions

- 3.1.1 Unless otherwise specified, all performance tests is required conducted at temperature 25°C±2°C, Humidity less than 45% ~ 75% RH.
- 3.1.2 Unless otherwise specified, the tested product is required unused within two month after outgoing.

3.2 Standard Charge Mode

"Standard Charge" means at 25±2°C charge to limit voltage with 0.62C constant current, then charge with constant voltage until current less than 0.02C.

3.3 Quick Charge Mode

"Quick Charge" means at 25±2°C charge to limit voltage with 0.62C constant current, then charge with constant voltage until current less than 0.02C.

3.4 Standard Discharge Mode

"Standard Discharge" means at 25±2°C discharge to the cut-off voltage with 0.62C current.

3.5 Quick Discharge Mode

"Quick Discharge" means discharge to the cut-off voltage with 0.62C current.

Tel. (+34) 918 021 649











www.masterbattery.es



4. Product Performance

NO.	Items	Criteria		Testing Method	
1	Rated Capacity	80Ah		Rest for 1 hour after fully charged, then discharge	
2	Minimum Capacity	76.8Ah		with 0.5C current until the battery reaches the discharge cutoff voltage. Repeat above process for three times, if the discharge time is not less than 120 minutes, you can stop and define the Discharging current*time value (Ah) as battery capacity.	
3	Internal resistance	≤20mΩ		50% battery SOC state frequency of 1 KHZ ac resistance tester.	
4	Cycle life (DOD%100)	≥2500 cycles		Discharge with the current of 0.5C until it can't discharge, and then rest it for 1h. Charge the battery following CC (0.5C)/CV (54.7V) mode to full capacity, and then rest it for 1h. Repeat above process until full charged capacity is no more than 80% of normal value. Accumulated times is defined as cycle life.	
	Discharge Temperature Characteristics	-20°C	≥70%	At 25±5°C discharge the battery with the current of	
5		0°C	≥80%	0.5C to the cut-off voltage and record charge capacity. Store the battery at various temperatures	
5		25°C	≥100%	for 2h and discharge the battery with 0.5C to the cut-off voltage.	
		55°C	≥95%		
6	Charge Retention ability	Residual capacity ≥80%		Charge the battery to full capacity and store it for 28 days, and then discharge it with 0.5C to the cut-off voltage.	
		Recovery capacity ≥90%			
7	Communication Function	Bluetooth		Though, user can read the battery system information such as voltage, current, SOC, temperature and so on.	

5. Protective Circuit Specification

The batteries are supplied with a LiFePO4 Battery Management System (BMS) that can monitor and optimized each single prismatic cell during charge & discharge, to protect the battery pack overcharge, over discharge, short circuit. Overall, the BMS helps to ensure safe and accurate running.







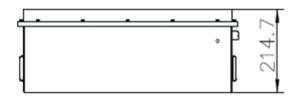




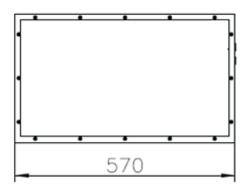


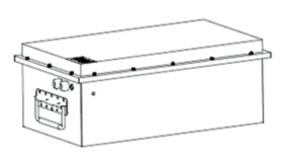
Items	Content	Specification
	Over-charge protection for each cell	3.9±0.05V
Over charge	Over-charge release for each cell	3.6±0.05V
	Over-charge release method	Under the release voltage
	Over-discharge protection for each cell	2.0±0.1V
Over discharge	Over-discharge release for each cell	2.7±0.1V
	Over-discharge release method	Charging recovery
Over current	Discharge over current protection	160±10A, delay 300±100ms
Over current	Over current release method	Release after cutoff the load
Short	Available	Release after charge
	Charge over temperature	Protection @85±5°C
Battery	Charge over lemperature	Release @70±5°C
temperature	Discharge over temperature	Protection @85±5°C
	Discharge over lemperature	Release @70±5°C
Static power	ischarge protection ≤250uA	

6. Dimensional Drawing (Unit: mm)





















7. Transportation

- Based on the character of cell, proper environment for transportation of LiFePO4 battery pack need to be created to protect the battery.
- \bullet Battery should be stayed in the warehouse 15°C \sim 35°C where it's dry, clean, shade and well-ventilated.
- The battery should be stored in 50% SOC during transportation.
- The battery need to be charged every 6 months if out of use.
- Keep the battery against dropping, turning over and serious stacking during loading.

8. Warning & Tips

Please read and follow the specification and caution remarks on battery surface before use the battery. Improper use may cause heat, fire, rupture, damage or capacity deterioration of the battery. MASTER BATTERY, S.L. describes is not responsible for any accidents caused by the usage without following our specification.

- The battery must be far away from heat source, high voltage, and avoid to be exposed in sunshine for long time.
- Never throw the battery into water.
- Do not put the battery in a charger or equipment with wrong terminals connected.
- Never connect the positive and negative of battery with metal.
- Avoid excessive physical shock or vibration. don't hit, fall, stamp on the battery.
- Without the permission of the manufacturer and guidance, forbidden to remove or to assemble the battery.
- Do not use the battery mixed with other different manufacturer, type, or model batteries.
- Keep the battery against high temperature. Otherwise it will cause battery heat, get into fire or lose some function and reduce the life.
- When battery run out of power, please charge your battery timely (≤15day).
- Please use the matched or suggested charger for this battery.
- If battery emit peculiar smell, heating, distortion or appear any abnormity during working or storage, please stop using and take it out from device.
- If the battery leaks and get into the eyes or skin, do not wipe, instead, rinse it with clean water and see doctor immediately.
- Please far away from children or pets.
- Do not put disuse battery into a fire or water.
- It is strictly prohibited any series between the battery packs. Any requirements on serials connection, please contact MASTER BATTERY, S.L. for details.











9. Battery Operation Instruction

9.1 Charge and discharge

- 9.1.1 Charging current: Do not surpass the largest charging current that specification stipulated.
- 9.1.2 Charging voltage: Do not surpass the highest limited voltage that specification stipulated.
- 9.1.3 Charging temperature: within temperature scope that specification stipulated.
- 9.1.4 Charge with constant current, then with the constant voltage, no reverse charge, which is dangerous.
- 9.1.5 Special note:

Short time doesn't affect the use of the battery overcharge too, but for a long period of time over discharge or over charge can affect the function of the battery failure, or the battery can't use permanent, appear serious safety hazards, need long time floating please use the recommended floating model specification. Battery when not in use for a long time, because of its own self-discharge characteristics can also cause discharge, to prevent the occurrence of a discharge, battery should maintain a certain capacity, maintain the voltage at 50% state of SOC.

10. Other Chemical Reaction

Because batteries utilize a chemical reaction, battery performance will deteriorate over time even if stored for a long period of time without being used. In addition, if the various usage conditions such as charge, discharge, ambient temperature, etc. are not maintained within the specified ranges, the life expectancy of the battery may be shortened or the device in which the battery is used may be damaged by electrolyte leakage. If the discharge time is much shorter than the normal after full charged, even battery is charged correctly, and this may indicate it is time to change the battery.

Polígono industrial La Dehesa C/ Dehesa Vieja,n°2 Nave 16 28052 Madrid (Spain) Tel. (+34) 918 021 649 Fax. (+34) 917 750 542 info@masterbattery.es





