

www.upowerbatteries.com



1. General Information

This specification defines the performance of rechargeable LiFePO4 battery pack UE-12Li200 manufactured by UPOWER, S.L., describes the type, performance, technical characteristics, warning and caution of the battery pack.

2. Specification (@Battery initial Temp25 \pm 5°C)

NO.	Items	Description
1	Rated Capacity	200Ah
	Minimum Capacity	190Ah
2	Energy	2.56KWh
3	Nominal Voltage	12.8V
4	Outgoing Voltage	≥12.8V
5	Internal resistance	≤200mΩ
6	Series parallel application	Series connection is prohibited
7	Limited charge voltage	14.6±0.2V
8	Floating charge voltage	13.8±0.2V
9	Standard charge current	60A
10	Maximum charge current	80A
11	Standard discharge current	80A
12	Maximum discharge current	100A/ withstand 30min @Battery initial Temp $25\pm5^\circ\text{C}$
13	Pulse discharge current	Withstand the 350A/3s
14	Discharge cut-off voltage	8.0V



66A Tzar Asen Srt. Sofia, Republic of Bulgary Tel. (+34) 918 021 649 Fax. (+34) 917 750 542 info@upowerbatteries.com









UE-12Li200

www.upowerbatteries.com

NO.	Items	Description
15	Dimension	Length: 483.5±3mm
		Width: 170±3mm
		Height: 241±3mm
16	Weight	Approx: 24.5±1.5Kg
17	Operating Temperature	Charging: 0~45°C
		Discharging: -20~60°C
		Recommended operating temperature: 15°C~35°C
18	Self-discharge rate	Residual capacity: \leq 3%/month; \leq 15%/years
		Reversible capacity: $\leq 1.5\%$ /month; $\leq 8\%$ /years
19	Storage Temperature & Humidity Range	Less than 1 month: -20°C \sim 35°C, 45% RH \sim 75% RH
		Less than 3 months: -10°C \sim 35°C, 45% RH \sim 75% RH
	olorage to the folding a furthality hange	Recommended storage environment: 15°C~35°C, 45% RH~75% RH

Long time storage:

If the battery need be stored for a long time, the voltage should be 13.2V (50% SOC), and stored in the condition as storage proposal. It need at least one charge & discharge cycle every six months

3. Test Condition

3.1 Standard Test Conditions

- 3.1.1 Unless otherwise specified, all performance tests is required conducted at temperature 25°C±2°C, Humidity less than 45% ~ 75% RH.
- 3.1.2 Unless otherwise specified, the tested product is required unused within two month after outgoing.



66A Tzar Asen Srt. Sofia, Republic of Bulgary Tel. (+34) 918 021 649 Fax. (+34) 917 750 542 info@upowerbatteries.com









www.upowerbatteries.com

UE-12Li200

4. Product Performance

NO.	Items	Criteria		Testing Method
1	Internal resistance	≤15mΩ		50% battery SOC state frequency of 1 KHZ ac resistance tester.
2	Cycle life (DOD%100)	≥2500 cycles		Discharge with the current of 0.33C until it can't discharge, and then rest it for 1h. Charge the battery following CC (0.33C)/CV (14.6V) mode to full capacity, and then rest it for 1h. Repeat above process until full charged capacity is no more than 80% of normal value. Accumulated times is defined as cycle life.
3	Discharge Temperature Characteristics	-20°C	≥70%	At $25\pm5^{\circ}$ C discharge the battery with the current of 0.33C to the cut-off voltage and record charge capacity. Store the battery at various temperatures for 2h and discharge the battery with 0.33C to the
		0°C	≥80%	
		25°C	≥100%	
		55°C	≥95%	cut-off voltage.
4	Charge Retention ability	Residual capacity ≥80%		Charge the battery to full capacity and store it for 28 days, and then discharge it with 0.33C to the cut-off voltage.
		Recovery capacity ≥90%		

5. Protective Circuit Specification

The batteries are supplied with a LiFePO4 Battery Management System (BMS) that can monitor and optimized each single prismatic cell during charge & discharge, to protect the battery pack overcharge, over discharge, short circuit. Overall, the BMS helps to ensure safe and accurate running.

Items	Content	Specification
	Over-charge protection for each cell	3.90±0.04V
Over charge	Over-charge release for each cell	3.60±0.04V
	Over-charge release method	Under the release voltage
	Over-discharge protection for each cell	2.0±0.05V
Over discharge	Over-discharge release for each cell	2.5±0.05V
	Over-discharge release method	Charge to recovery



66A Tzar Asen Srt. Sofia, Republic of Bulgary Tel. (+34) 918 021 649 Fax. (+34) 917 750 542 info@upowerbatteries.com







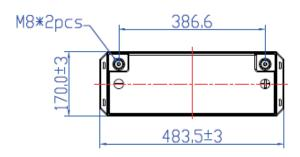


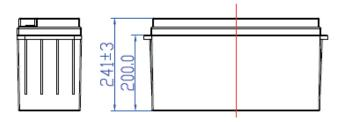
www.upowerbatteries.com

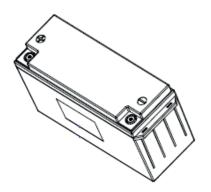
UE-12Li200

Items	Content	Specification
	Discharge over current protection	300~500A
Over current	Protection delay time	0.5s~2s
	Over current release method	Delay about 8S after recovery
Short circuit	Do not short-circuit the electrodes	Designed For 600A /1ms
	Charge over temperature	Protection @65±5°C
	Charge over temperature	Release $@50\pm5^{\circ}C$
	Discharge over temperature	Protection @65±5°C
Battery	Discharge over len iperature	Release $@50\pm5^{\circ}C$
temperature	Charge low temperature protection	Protection @-10±5°C
	charge low let therafale protection	Release @0±5°C
	MOSFET over temperature protection	Protection @103±10°C
		Release @75±10°C

6. Dimensional Drawing











66A Tzar Asen Srt. Sofia, Republic of Bulgary Tel. (+34) 918 021 649 Fax. (+34) 917 750 542 info@upowerbatteries.com









UE-12Li200 www.upowerbatteries.com

7. Transportation

- Based on the character of cell, proper environment for transportation of LiFePO4 battery pack need to be created to protect the battery.
- Battery should be stayed in the warehouse 15°C \sim 35°C where it's dry, clean, shade and well-ventilated.
- The battery should be stored in 50% SOC during transportation.
- The battery need to be charged every 6 months if out of use.
- Keep the battery against dropping, turning over and serious stacking during loading.

8. Warning & Tips

Please read and follow the specification and caution remarks on battery surface before use the battery. Improper use may cause heat, fire, rupture, damage or capacity deterioration of the battery. UPOWER, S.L. describes is not responsible for any accidents caused by the usage without following our specification.

- The battery must be far away from heat source, high voltage, and avoid to be exposed in sunshine for long time.
- Never throw the battery into water.
- Do not put the battery in a charger or equipment with wrong terminals connected.
- Never connect the positive and negative of battery with metal.
- Avoid excessive physical shock or vibration. don't hit, fall, stamp on the battery.
- Without the permission of the manufacturer and guidance, forbidden to remove or to assemble the battery.
- Do not use the battery mixed with other different manufacturer, type, or model batteries.
- Keep the battery against high temperature. Otherwise it will cause battery heat, get into fire or lose some function and reduce the life.
- When battery run out of power, please charge your battery timely (\leq 15 day).
- Please use the matched or suggested charger for this battery.
- If battery emit peculiar smell, heating, distortion or appear any abnormity during working or storage, please stop using and take it out from device.
- If the battery leaks and get into the eyes or skin, do not wipe, instead, rinse it with clean water and see doctor immediately.
- Please far away from children or pets.
- Do not put disuse battery into a fire or water.
- The battery pack supports up to 4 series-connected applications.
- Parallel connection of this battery pack is allowed under condition that voltage difference ≤0.2V, parallel numbers ≤4 groups, and operated by professionals.



66A Tzar Asen Srt. Sofia, Republic of Bulgary Tel. (+34) 918 021 649 Fax. (+34) 917 750 542 info@upowerbatteries.com









9. Battery Operation Instruction

9.1 Charge and discharge

- 9.1.1 Charging current: Do not surpass the largest charging current that specification stipulated.
- 9.1.2 Charging voltage: Do not surpass the highest limited voltage that specification stipulated.
- 9.1.3 Charging temperature: within temperature scope that specification stipulated.
- 9.1.4 Charge with constant current, then with the constant voltage, no reverse charge, which is dangerous.

9.1.5 Special note:

Short time doesn't affect the use of the battery overcharge too, but for a long period of time over discharge or over charge can affect the function of the battery failure, or the battery can't use permanent, appear serious safety hazards, need long time floating please use the recommended floating model specification. Battery when not in use for a long time, because of its own self-discharge characteristics can also cause discharge, to prevent the occurrence of a discharge, battery should maintain a certain capacity, maintain the voltage at 50% state of SOC.

10. Other Chemical Reaction

Because batteries utilize a chemical reaction, battery performance will deteriorate over time even if stored for a long period of time without being used. In addition, if the various usage conditions such as charge, discharge, ambient temperature, etc. are not maintained within the specified ranges, the life expectancy of the battery may be shortened or the device in which the battery is used may be damaged by electrolyte leakage. If the discharge time is much shorter than the normal after full charged, even battery is charged correctly, and this may indicate it is time to change the battery.



66A Tzar Asen Srt. Sofia, Republic of Bulgary Tel. (+34) 918 021 649 Fax. (+34) 917 750 542 info@upowerbatteries.com





