



1. General Information

This specification defines the performance of rechargeable LiFePO4 battery pack UE-12Li125BL manufactured by MASTER BATTERY, S.L., describes the type, performance, technical characteristics, warning and caution of the battery pack. The battery pack support Bluetooth communication function. Through Android and IOS APP, can read the battery status and information. Especially due to the Android system's openness, different smart phone manufacturer will have their own different Bluetooth hardware version and customized feature Android systems. So the APP may not work well on some smart phones (with Android system) due to compatible issue. It is necessary for the customer to confirm whether the phone is compatible for the APP.

2. Specification						
NO.	Items	Description				
Norm	Normal Specification					
1	Nominal Voltage	12.8V				
2	Normal Capacity	125Ah				
3	Internal Resistance	$\leq 15 m\Omega$				
4	Series application	Not allowed				
5	Communication function	Bluetooth				
Stand	Standard Charge					
6	Charge operation temperature range	0~45°C				
7	Normal charge voltage	14.6±0.1V				
8	Recommended float charge voltage (for Standby use)	13.8±0.1V				
9	Allowed MAX constant charge current	80A @ Battery initial Temp 25±5°C				
10	Recommended charge current	≤60A				



Polígono industrial La Dehesa C/ Dehesa Vieja,n°2 Nave 16 28052 Madrid (Spain) Tel. (+34) 918 021 649 Fax. (+34) 917 750 542 info@masterbattery.es









UE-12Li125BL www.masterbattery.es

NO.	Items		Description				
Standard Discharge							
11	Discharge operation te	emperature range	-20~60°C				
12	Output Voltage Range		8.0~14.6V				
13	Allowed MAX constant discharge current		80A withstand 30min @Battery initial Temp $25\pm5^\circ\text{C}$				
14	Discharge peak curren	t	100A/30min, 350A/3s				
15	Discharge Cut-off voltage		10.0V				
Mechanical Characteristics							
	Dimension		Length: 318±2mm				
16			Width: 165±2mm				
			Height: 215±2mm				
17	Weight		Approx.: 15.0Kg				
Storage							
	Storage Temperature & Humidity Range	Short: within one month	-20~35°C, 45~75% RH				
18		Long term: above one month	-10~30°C, 45~75% RH				
19	Self-discharge rate	Residual capacity	\leq 3% per month; \leq 15% per year				
17		Reversible capacity	\leq 1.5% per month; \leq 8% per year				



Polígono industrial La Dehesa C/ Dehesa Vieja,n°2 Nave 16 28052 Madrid (Spain) Tel. (+34) 918 021 649 Fax. (+34) 917 750 542 info@masterbattery.es









3. Electrical Characteristics & Test Condition

Testing Conditions: Ambient Temperature: 25±5°C; Huminity: 45%~75%.

NO.	Items	Criterion		Condition
1	Capacity	≥125Ah		Rest for 1 hour after fully charged, then discharge with 0.33C current until the battery reaches the discharge cutoff voltage. Repeat above process for three times, if the discharge time is not less than 180 minutes, you can stop and define the Discharging current*time value (Ah) as battery capacity.
2	Cycle life (DOD%100)	≥2500 cycles		Charge / CC (0.33C)/CV (14.6V); End current: 0.05C; Rest time: 1h; Discharge / CC (0.5C); End voltage: 8.0V; Repeat above process until discharge capacity is no more than 80% of normal value. Accumulated times is defined as cycle life.
	Discharge Temperature Characteristics	-20°C	≥70%	At $25\pm5^{\circ}$ C discharge the battery with the current of 0.33C to the cut-off voltage. Store the battery at
		0°C	≥80%	
3		25°C	100%	various temperatures for 2h and discharge the battery with 0.33C to the cut-off voltage. Record the
		55°C	≥95%	ratio between discharging & charging capacity.
4	Charge Retention ability	Remain capacity ≥90%		Charge the battery to full capacity and store it for 28 days, and then discharge it with 0.33C to the cut-off voltage.



Polígono industrial La Dehesa C/ Dehesa Vieja, n°2 Nave 16 28052 Madrid (Spain) Tel. (+34) 918 021 649 Fax. (+34) 917 750 542 info@masterbattery.es







4. Circuit Protection

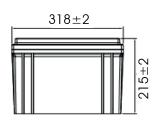
The batteries are supplied with a LiFePO4 Battery Management System (BMS) that can monitor and optimized each single prismatic cell during charge & discharge, to protect the battery pack overcharge, over discharge, short circuit. Overall, the BMS helps to ensure safe and accurate running.


Test Item	Content	Criterion
	Over-charge protection for each cell	3.90±0.03V
Over charge	Over-charge release for each cell	3.60±0.05V
	Over-charge release method	Under the release voltage
	Over-discharge protection for each cell	2.00±0.05V
Over discharge	Over-discharge release for each cell	2.50±0.05V
	Over-discharge release method	Charging
	Discharge over current protection	400~500A
Over current	Protection delay time	50~200ms
	Over current release method	Release after 30s
Short circuit	Do not short-circuit the electrodes	Designed For 500A~750A /500us
	Patton over tomporature	Protection @65±5°C
Over Temperature	Battery over temperature	Release @60 \pm 5°C
	Ratton lower topporature	Protection @-10±5°C
	Battery lower temperature	Release @0±5°C

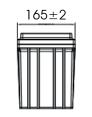
5. Dimensional Drawing

Unit: mm













Polígono industrial La Dehesa C/ Dehesa Vieja,n°2 Nave 16 28052 Madrid (Spain) Tel. (+34) 918 021 649 Fax. (+34) 917 750 542 info@masterbattery.es









UE-12Li125BL www.masterbattery.es

6. Storage & Transportation

- Based on the character of cell, proper environment for transportation of LiFePO4 battery pack need to be created to protect the battery.
- Battery should be stayed in the warehouse -20°C \sim 35°C where it's dry, clean, shade and well-ventilated.
- The battery should be stored in 50% SOC during transportation.
- The battery need to be charged every 6 months if out of use.
- Keep the battery against dropping, turning over and serious stacking during loading.

7. Warning & Tips

Please read and follow the specification and caution remarks on battery surface before use the battery. Improper use may cause heat, fire, rupture, damage or capacity deterioration of the battery. MASTER BATTERY, S.L. Describes is not responsible for any accidents caused by the usage without following our specification.

Warning!

- The battery must be far away from heat source, high voltage and avoid to be exposed in sunshine for long time.
- Never throw the battery into water.
- Never connect the positive and negative of battery with metal.
- Never sheep or store battery together with metal.
- Never reverse two electrodes when use the battery.
- Never disassemble the battery without manufacturer's permission and guidance.
- Never knock, throw or trample the battery.

Tips!

- Keep the battery against high temperature. Otherwise it will cause battery heat, get into fire or lose some function and reduce the life.
- When battery run out of power, please charge your battery timely (\leq 15 day).
- Please use the matched or suggested charger for this battery.
- If battery emit peculiar smell, heating, distortion or appear any abnormity during working or storage, please stop using and take it out from device.
- If the battery leaks and get into the eyes or skin, do not wipe, instead, rinse it with clean water and see doctor immediately.
- Please far away from children or pets.
- Do not put disuse battery into a fire or water.
- If user needs to parallel several battery packs, please charge them to full capacity with same type of matched charger, and set it aside for 8 hours, professionals only. This battery pack supports application no more than 20 group parallel. If user needs to apply this product to more groups parallel, please reconfirm details with us.
- It is strictly prohibited any series between the battery packs. Any requirements on serials connection, please contact MASTER BATTERY for details.



Polígono industrial La Dehesa C/ Dehesa Vieja,n°2 Nave 16 28052 Madrid (Spain) Tel. (+34) 918 021 649 Fax. (+34) 917 750 542 info@masterbattery.es





